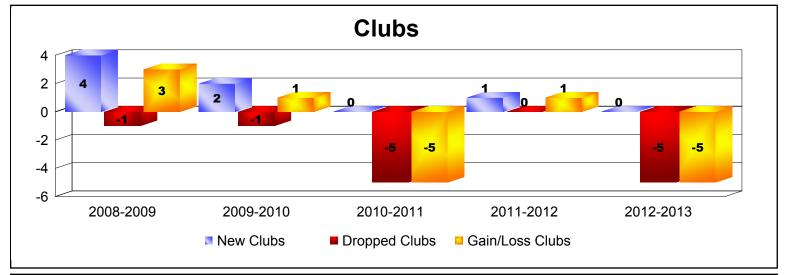
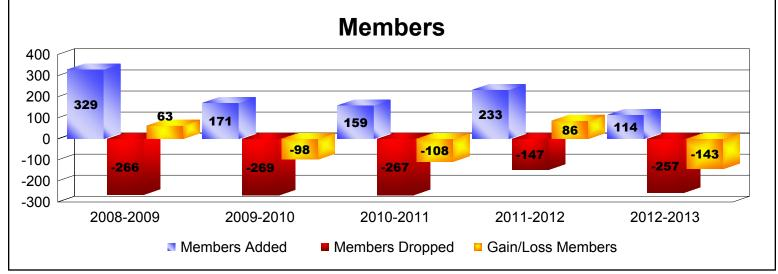
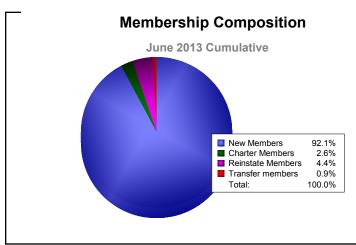
District 310 C

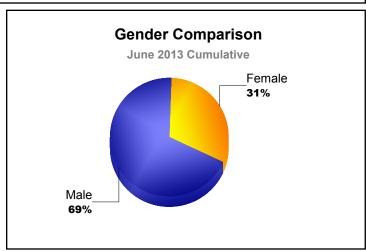
As of June 2013 Cumulative

Year	New Clubs	Dropped Clubs	Gain/ Loss Clubs	New Members	Charter Members	Reinstate Members	Transfer Members	Total Member Added	Total Members Dropped	Gain/ Loss Members
2008-2009	4	-1	3	228	88	9	4	329	-266	63
2009-2010	2	-1	1	90	61	4	16	171	-269	-98
2010-2011	0	-5	-5	131	1	20	7	159	-267	-108
2011-2012	1	0	1	198	28	6	1	233	-147	86
2012-2013	0	-5	-5	105	3	5	1	114	-257	-143
Average	1	-2	-1	150	36	9	6	201	-241	-40









MBR0065 Page 1 of 1 9/12/2013 11:19:17AM